

Economic Report

June 2024

São Paulo

Rio de Janeiro

Turim UK

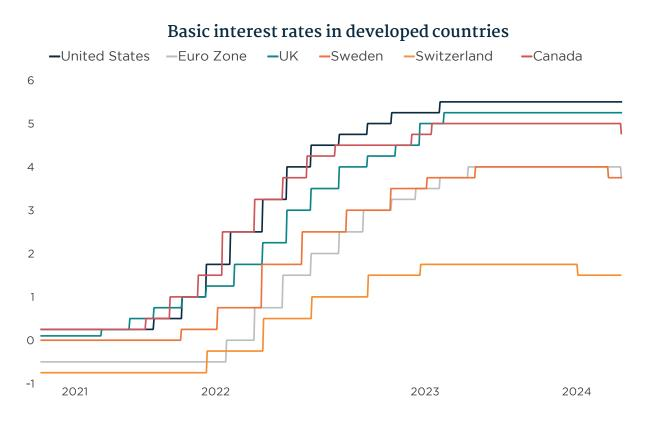
turimbr.com




/	Global Economy C	03
	Brazilian Economy C	06
/		08
	Indices 1	13

Monetary Policy: Central banks in Europe and Canada should cut interest rates this week

Global Economy



Timeline of the first interest rate cuts of each central bank in this cycle

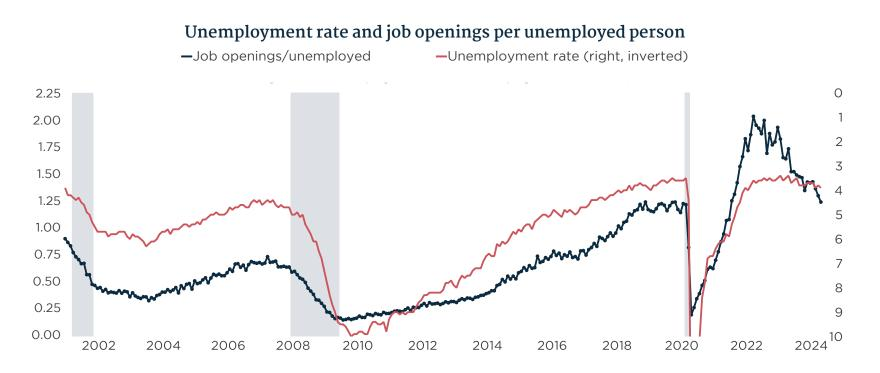


After a prolonged period of disinflation, some of the main developed economies are finally beginning their respective cycles of interest rate cuts. As we can see in the graph and timeline above, the central banks of Switzerland, Sweden, Canada, and the Eurozone were the first to reduce their interest rates, but it is expected that other major economies, such as the United Kingdom and the United States, will follow this trend by the end of the year.

Source: Macrobond

Employment: Job market continues gradual decline but risks may arise

Global Economy

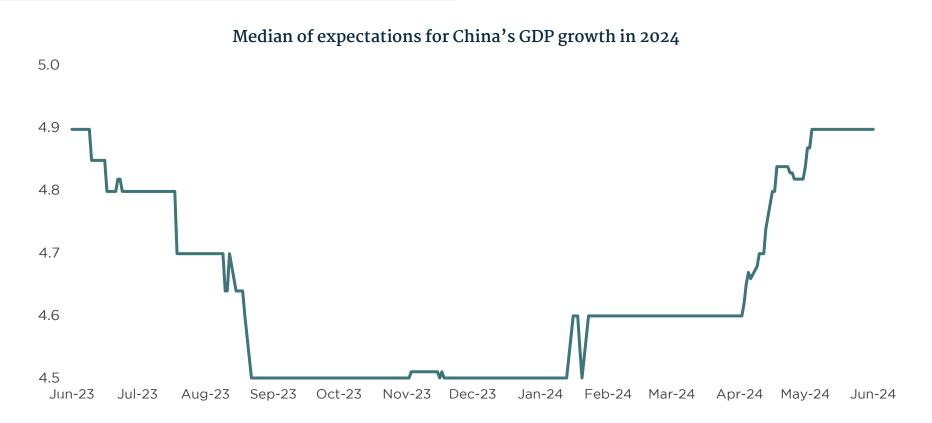


The job market also continues to show signs of gradual normalization towards a better balance between labor supply and demand. The graph above shows the evolution of the unemployment rate (the percentage of the labor force that is unemployed and actively seeking employment) and the number of job openings per unemployed person. It is noted that both series have been gradually cooling down and are already approaching the levels observed in the pre-pandemic period, although this level can still be considered quite heated.

Source: Macrobond

China: Stimulus measures help industry and exports but domestic demand remains sluggish

Global Economy

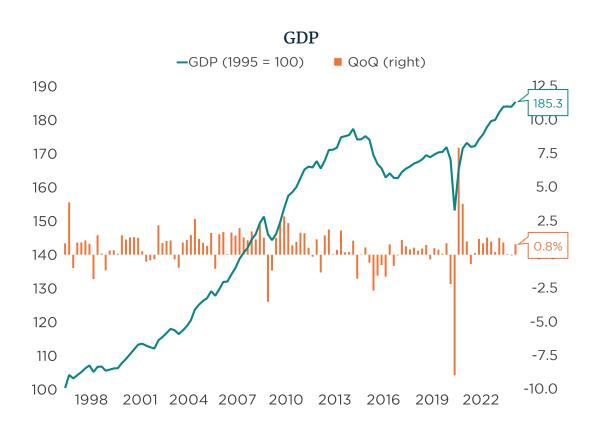


The Chinese economy appears to be growing more robustly, in response to the economic stimulus measures implemented by the government. This is reflected in increased expectations for GDP growth this year, as shown in the graph above. However, this growth has been heavily concentrated in industrial production and exports, while domestic demand, and especially the real estate sector, remain weak.

Source: Bloomberg

Growth: GDP performs strongly in the first quarter

Brazilian Economy



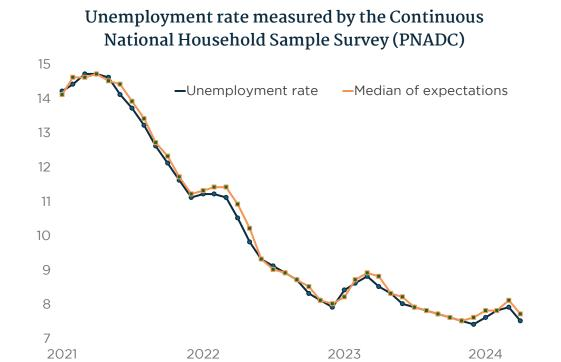
In Brazil, the strong GDP result in the first quarter of the year is noteworthy, rising 0.8% compared to the previous quarter, slightly exceeding market consensus. This result reflects the resilience of household consumption and the recovery of fixed capital investment on the demand side, while also highlighting the strength of the services and agriculture sectors.

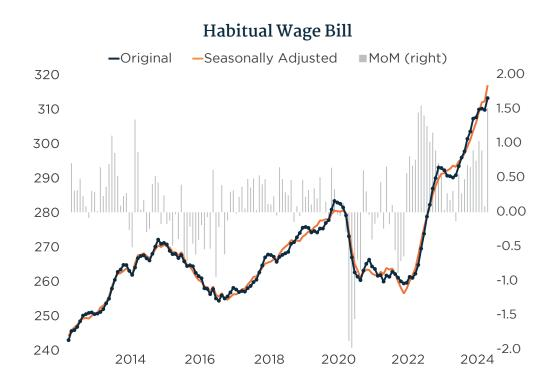
This more robust performance also reinforces growth expectations for 2024, currently projected to be slightly above 2%, according to the Focus report.

Source: Macrobond

Employment:Job market remains very heated

Brazilian Economy



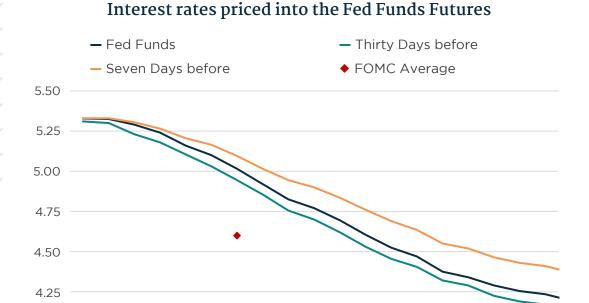


The Brazilian labor market also continues to surprise, with the unemployment rate on a downward trajectory despite still high interest rates. In practice, the last time the unemployment rate exceeded the median expectations was in January 2023. Additionally, the wage bill, which had moderated in the moving quarter ending in March, rose significantly again in April. This could pose challenges for the disinflation of labor-intensive service sectors and, consequently, for the interest rate cut cycle of the Monetary Policy Committee (COPOM).

Source: Bloomberg, Macrobond

FOMC:
Minutes revealed that the Committee is more inclined to raise interest rates than speeches indicated

Markets



Mar-25

Jun-25

Sep-25

Dec-25

After the minutes of the Federal Reserve Monetary Policy Committee (FOMC) made it clear that committee members were more willing to raise interest rates than the previous statement suggested, the US yield curve began to widen. However, the release of a series of favorable economic figures helped ease this movement.

Despite the volatility, interest rates ended May at levels close to those observed in the previous month, maintaining the implied probability that the first rate cut will occur in September of this year.

Source: Macrobond

4.00

3.75

Jun-24

Sep-24

Dec-24

Equities: The American stock market continues to outperform the rest of the world

Markets

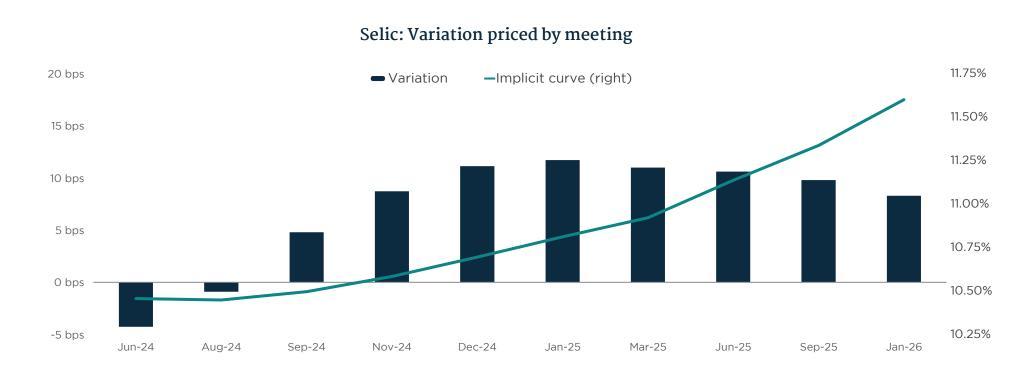


The American stock market, represented by the S&P 500 in the chart above, continued to show positive performance in May, rising 4.6% for the month and 26% over the twelve months through May. In addition to its strong performance in May, the U.S. market has outperformed the vast majority of stock indices from other regions in the recent period.

Source: Bloomberg

Monetary Policy: Split vote raises concern over the makeup of the next COPOM

Markets

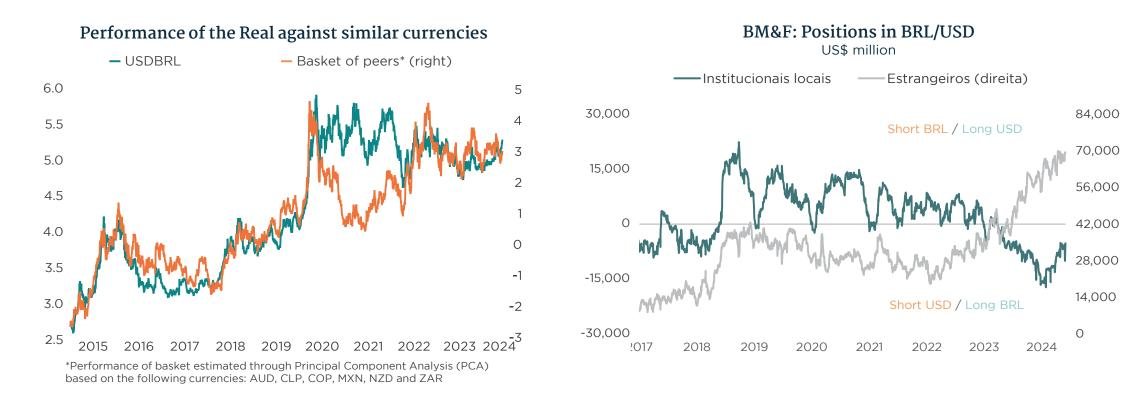


The latest decision by the Brazilian Central Bank's Monetary Policy Committee (COPOM) was poorly received by the due to the division among directors appointed by the current and previous governments. This split increased uncertainty regarding the committee's future stance, which has reflected in an increase in premiums on the yield curve and in implicit inflation.

Source: Bloomberg

Exchange rate: Real lagged its peers and the position of the local market became lighter

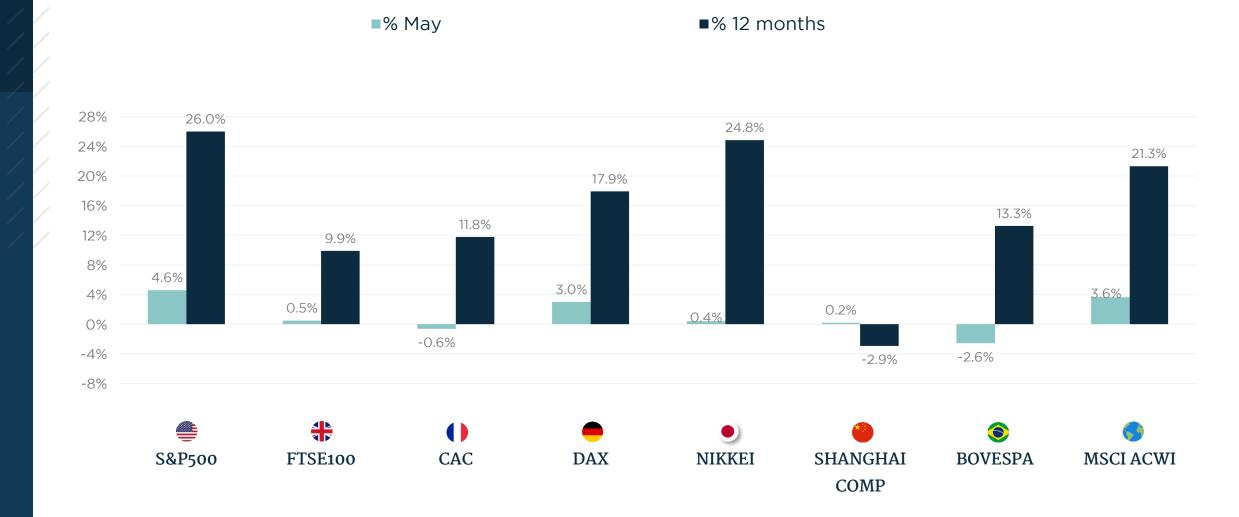
Markets



Amid worsening domestic conditions, particularly in fiscal and monetary realms, we have seen the Real playing a role as a "adjustment variable," recording weaker performance compared to its peer currencies in May. Simultaneously, as the outlook for currency appreciation weakened throughout the year, local institutional investors have been reducing their positions, which has helped alleviate the technical landscape.

Stock markets

Markets



Indices

	Variation May	Value on 31/05/2024	Variation in 2024	Variation 12 months
COMMODITIES				
OIL WTI	-6.0%	76.99	7.5%	13.1%
GOLD	2.3%	2,338.12	13.3%	19.1%
CURRENCIES (IN RELATION	TO THE US\$)			
EURO	1.3%	1.08	-2.2%	1.0%
GBP	1.7%	1.27	-0.2%	2.1%
YEN	0.1%	157.64	-10.5%	-11.6%
REAL	-0.2%	5.20	-6.7%	-2.8%
NDICES				
S&P500	4.6%	5,266.95	10.4%	26.0%
FTSE100	0.5%	8,183.07	5.8%	9.9%
CAC	-0.6%	7,935.03	5.2%	11.8%
DAX	3.0%	18,473.29	10.3%	17.9%
NIKKEI	0.4%	38,556.87	15.2%	24.8%
SHANGHAI COMP	0.2%	3,111.02	4.6%	.2.9%
BOVESPA	-2.6%	122,707.28	-8.6%	13.3%
MSCI ACWI	3.6%	784.16	7.9%	21.3%

^{*}Amounts and Results in local currency



Our opinions are often based on a number of sources as we extract our global analysis views from various banks, managers, brokers, and independent advisors.

All the opinions contained in this report represent our judgment to date and may change without notice at any time This material is for informative purposes only and should not be considered as an offer to sell our services.

.

Disclaimer



São Paulo

Rio de Janeiro

Turim UK

turimbr.com